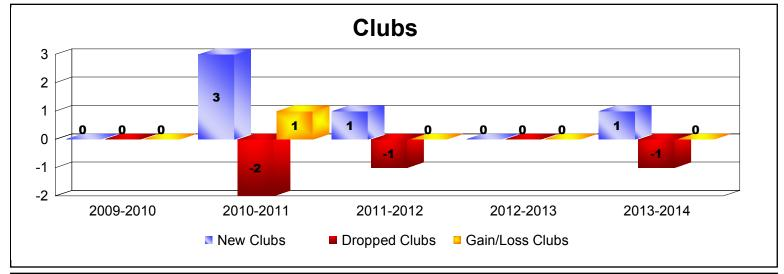
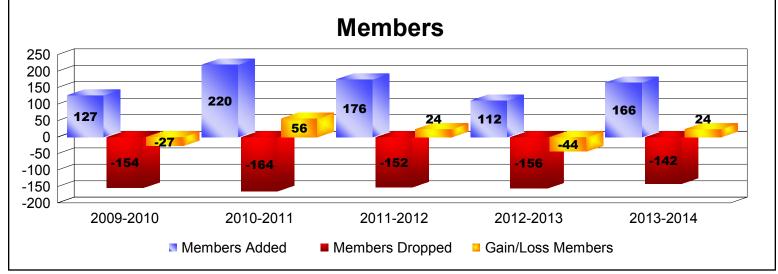
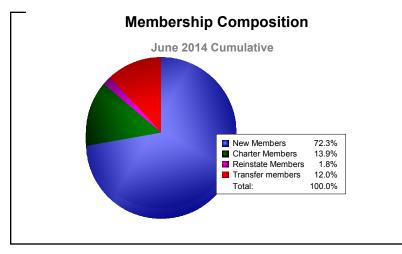
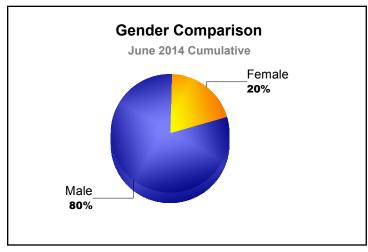
District 1110N As of June 2014 Cumulative

Year	New Clubs	Dropped Clubs	Gain/ Loss Clubs	New Members	Charter Members	Reinstate Members	Transfer Members	Total Member Added	Total Members Dropped	Gain/ Loss Members
2009-2010	0	0	0	109	0	5	13	127	-154	-27
2010-2011	3	-2	1	120	66	3	31	220	-164	56
2011-2012	1	-1	0	126	32	2	16	176	-152	24
2012-2013	0	0	0	103	0	4	5	112	-156	-44
2013-2014	1	-1	0	120	23	3	20	166	-142	24
Average	1	-1	0	116	24	3	17	160	-154	7









MBR0065 Page 1 of 1 9/2/2014 12:29:51PM